

#### **Departmental Annual Report - 3**

**Departmental Activities: Curriculum and Beyond** 

**Department: POLITICAL SCIENCE** 

Academic Year: 2017-18

#### Part A.1

Students undertaking project work/field work/internship as part of experiential learning component of coursework

#### 2019 ELECTION SURVEY

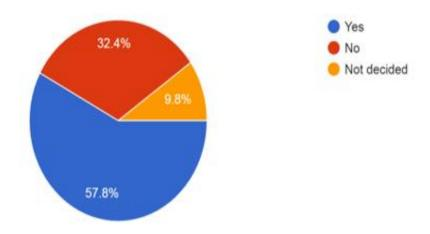
The stage is set for the upcoming 2019 Lok Sabha elections with the first phase beginning from 11<sup>th</sup> April. While parties are leaving no stone unturned to win in what is being claimed as the biggest election in Indian history, the <u>first year</u> political science students of Miranda House took the initiative to conduct a survey to <u>analyse</u> the voting patterns of the youth since they constitute more than half the population.

Through the survey which covered several universities and colleges, it has been found that 57.8% of the youth is willing to vote while 32.4% feel otherwise. 9.8% are still unsure whether they wish to vote or not. Their basis of voting is largely based on party performance with 59.8% people agreeing with it whereas only 8.8% feel that the personal appeal of the candidate matters. Moreover a whopping 73.5% youth is eager to vote based on their free will rather than being influenced by family or friends' political affiliation. The major election issue for 48% of the sample is unemployment, followed by national security, farmer's distress, Ayodhya issue and with only 1% viewing Rafael as an election issue. On being asked their preferred Prime Ministerial candidate, 64.7% voted for Narendra Modi, 3.9% for Rahul Gandhi and only 1% for Mamata Banerjee. However the current government's performance is rated excellent by only 31.4% people with 8.8% rating it as poor. 52.9% of the sample views foreign relations and diplomatic ties enhanced by the present government as its biggest achievement while 42.2% see the rise in Hindutva politics as its principal failure. On being asked about the factors working in favour of the Congress, if any, 26.5% people feel that no factors are working in their favour and 22.5% feel that the secular nature of the party coupled with the recent wins in the elections of Rajasthan, Madhya Pradesh and Chhatisgarh may work in its favour. Only a meagre 10.8% people feel that the entry of Priyanka Gandhi into politics will make a difference for the Congress. All this can be inferred from the pie charts on the adjoining page.



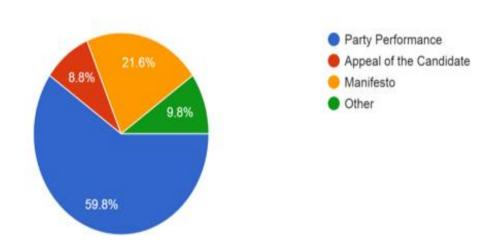
# Will you vote in the upcoming 2019 elections?

102 responses



# What is your basis of voting?

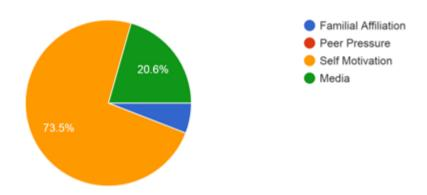
102 responses





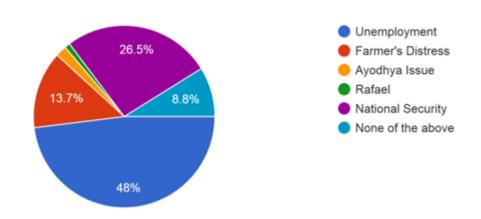
#### Which is the most influential factor for you while voting

102 responses



### Which is a big election issue according to you?

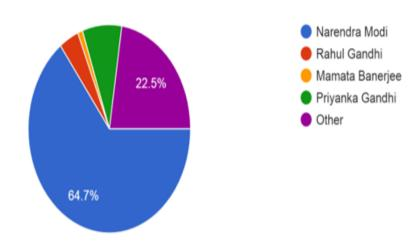
102 responses





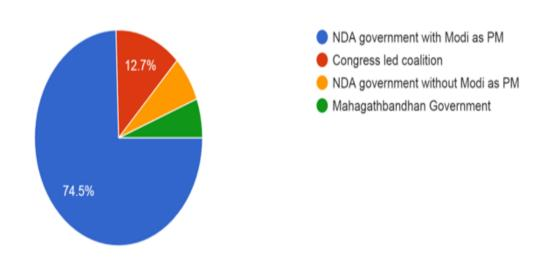
# Who is your preferred PM candidate?

102 responses



# Which is the most likely outcome after elections?

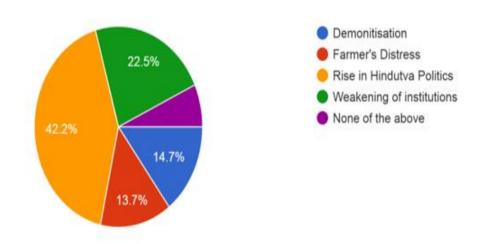
102 responses





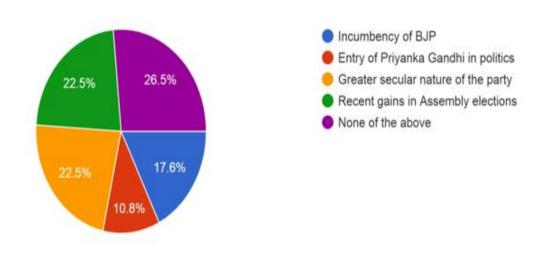
### What is the current government's biggest failure?

102 responses



### What are the factors working in favour of the UPA

102 responses

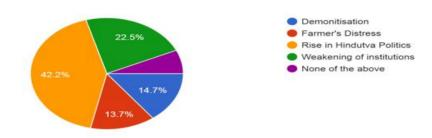


5



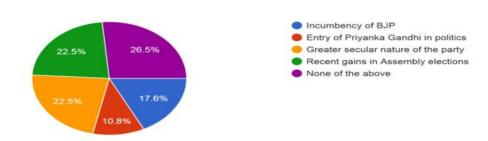
#### What is the current government's biggest failure?

102 responses



#### What are the factors working in favour of the UPA

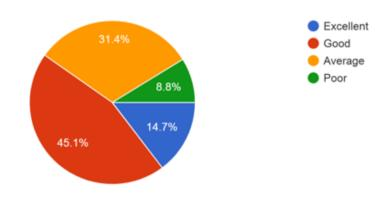
102 responses



#### How would you rate the current government's performance?

102 responses

ĺ







Arunima Maini BA(H) Political Science, First Year

